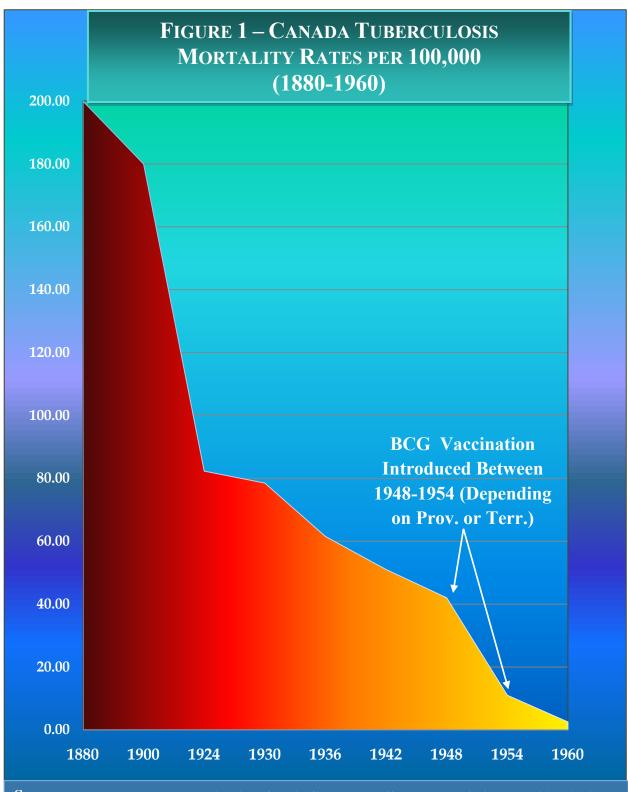
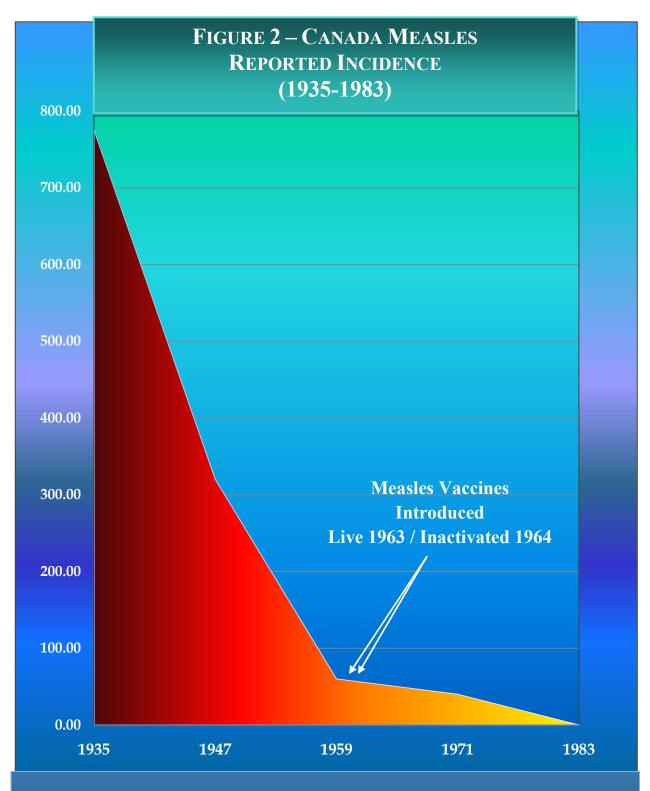


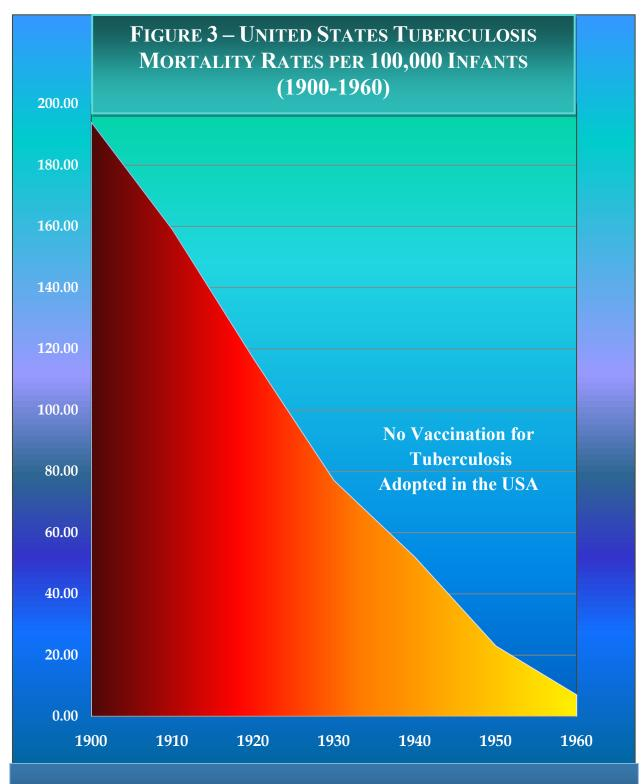
## FIGURE SET I. Natural Infectious Disease Declines **Preceding Public Immunization Efforts** Figures one (1) through eleven (11) graphically illustrate that in North America, Europe, and the South Pacific, major declines in life-threatening infectious diseases occurred historically either without, or far in advance of public immunization efforts for specific diseases as listed. This provides irrefutable evidence that vaccines are not necessary for the effective elimination of a wide range of infectious diseases



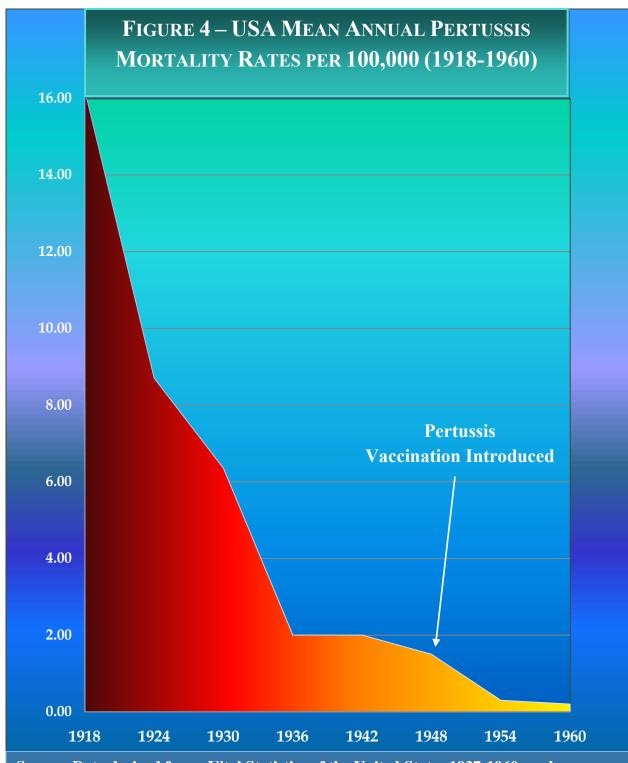
Source: Table based on data at: Timeline of TB in Canada http://www.lung.ca/tb/tbhistory/timeline/; http://www.thecanadianencyclopedia.com/index.cfm?PgNm=TCE&Params=A1ARTA0008151 Public Health Agency of Canada: http://www.phac-aspc.gc.ca/publicat/cig-gci/p04-bcg-eng.php; and PHAC on BCG usage in Canada: http://www.phac-aspc.gc.ca/tbpc-latb/bcgvac\_1206-eng.php



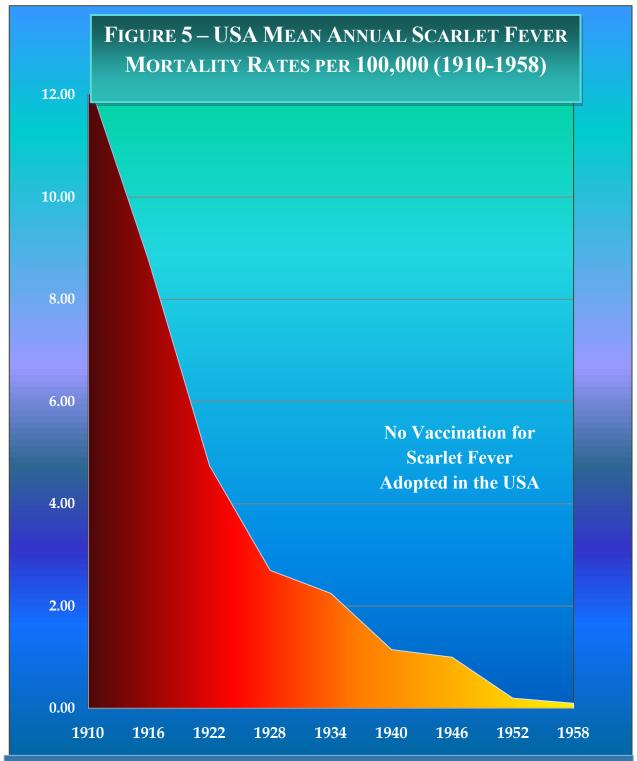
<u>Source</u>: Adapted from: Public Health Agency of Canada, Figure 8 – Measles Reported Incidence Canada. http://www.phac-aspc.gc.ca/publicat/cig-gci/p04-meas-roug-eng.php



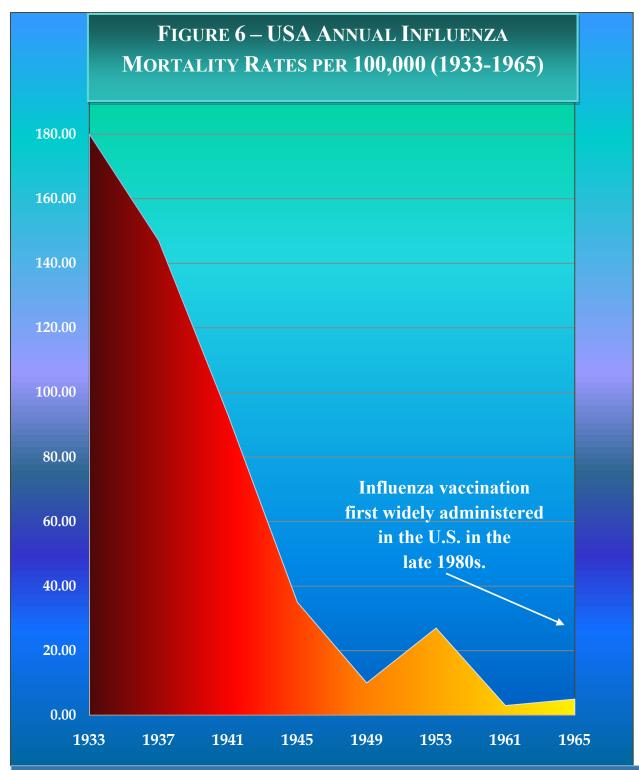
Source: John H. Dingle; Life and Death in Medicine; Scientific American; 1973; p. 56.



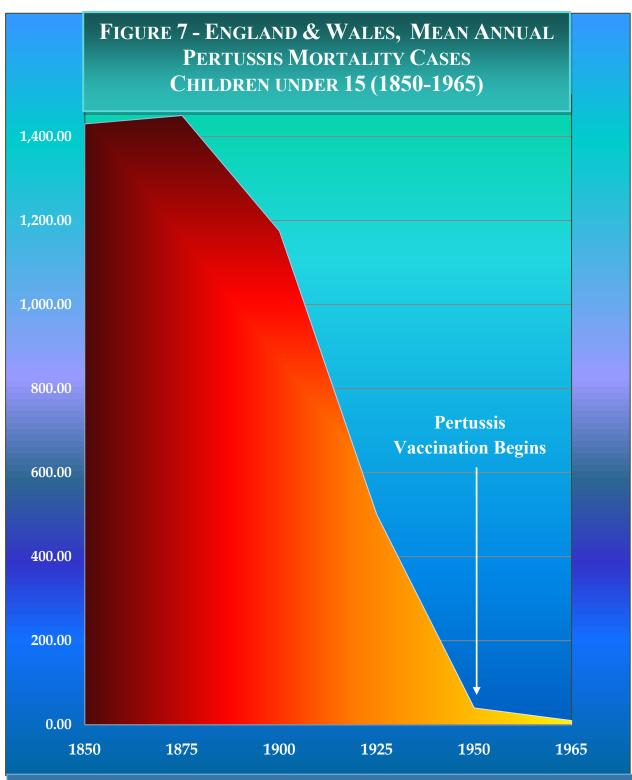
Source: Data derived from: Vital Statistics of the United States 1937-1960; and Historical Statistics of the United States: Colonial Times to 1970 Part 1 Ch. B Vital Statistics and Health and Medical Care, pp. 44-86H.



Source: Data derived from - Vital Statistics of the United States 1937-1960; and Historical Statistics of the United States: Colonial Times to 1970 Part 1 Ch. B Vital Statistics and Health and Medical Care, pp. 44-86H.

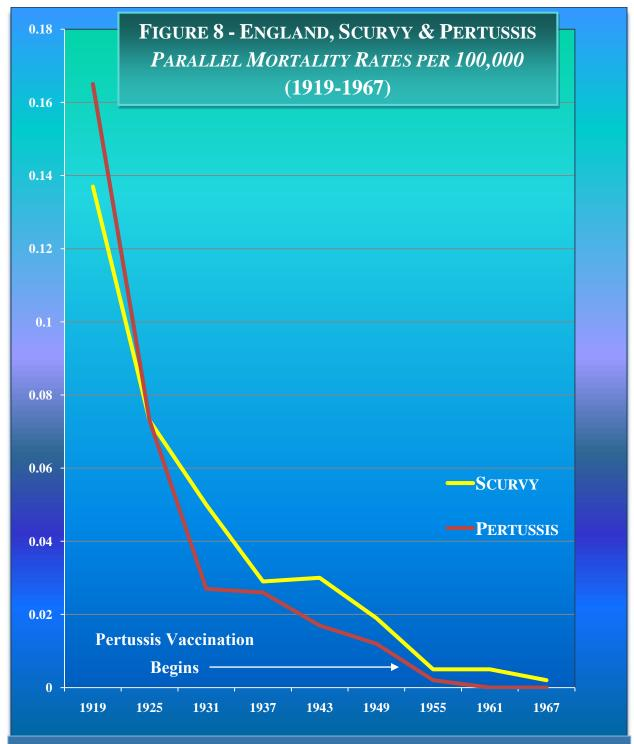


Source: Doshi, P., Trends in Recorded Influenza Mortality: United States 1900-2004, American Journal of Public Health, May 2008, vol. 98, no. 5, p. 941.

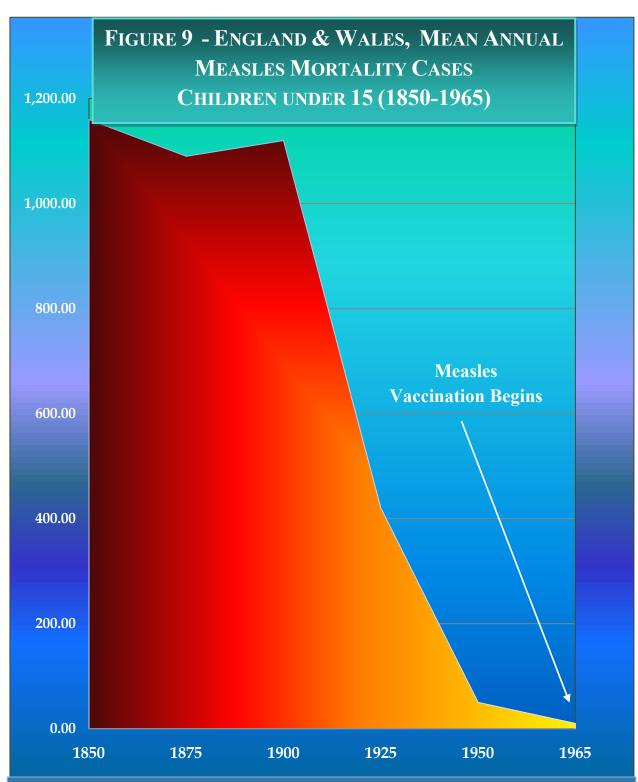


 $\underline{Source} \hbox{:} \ \ Thomas\ McKeown, The\ Role\ of\ Medicine:\ Dream,\ Mirage\ or\ Nemesis?;\ Basil}$ 

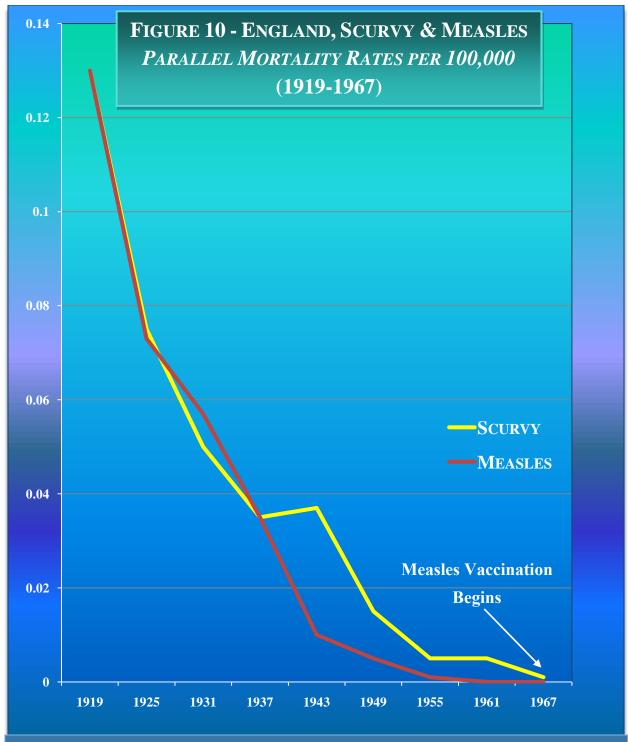
Blackwell; Oxford, UK; 1979; p. 103



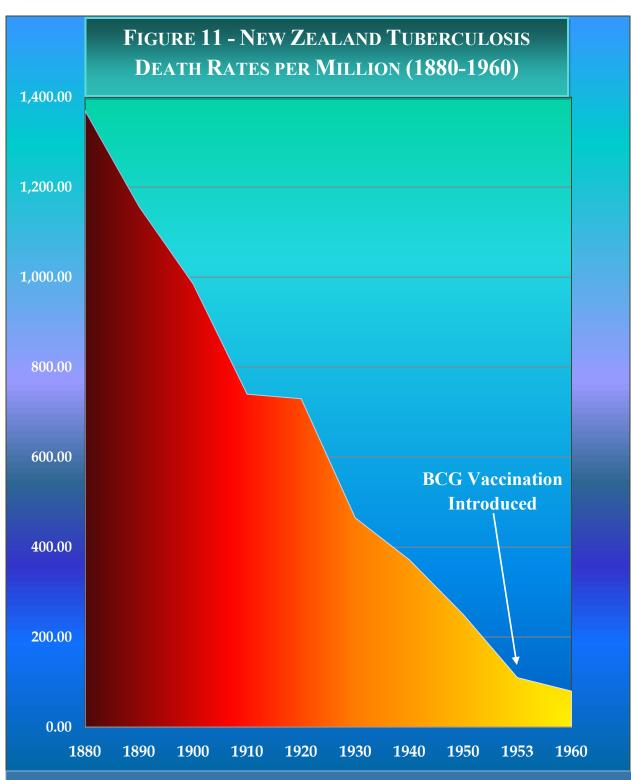
<u>Sources</u>: Data for years 1919-1967 Mortality Statistics: Deaths Registered in England & Wales; UK Office for National Statistics, 1997.



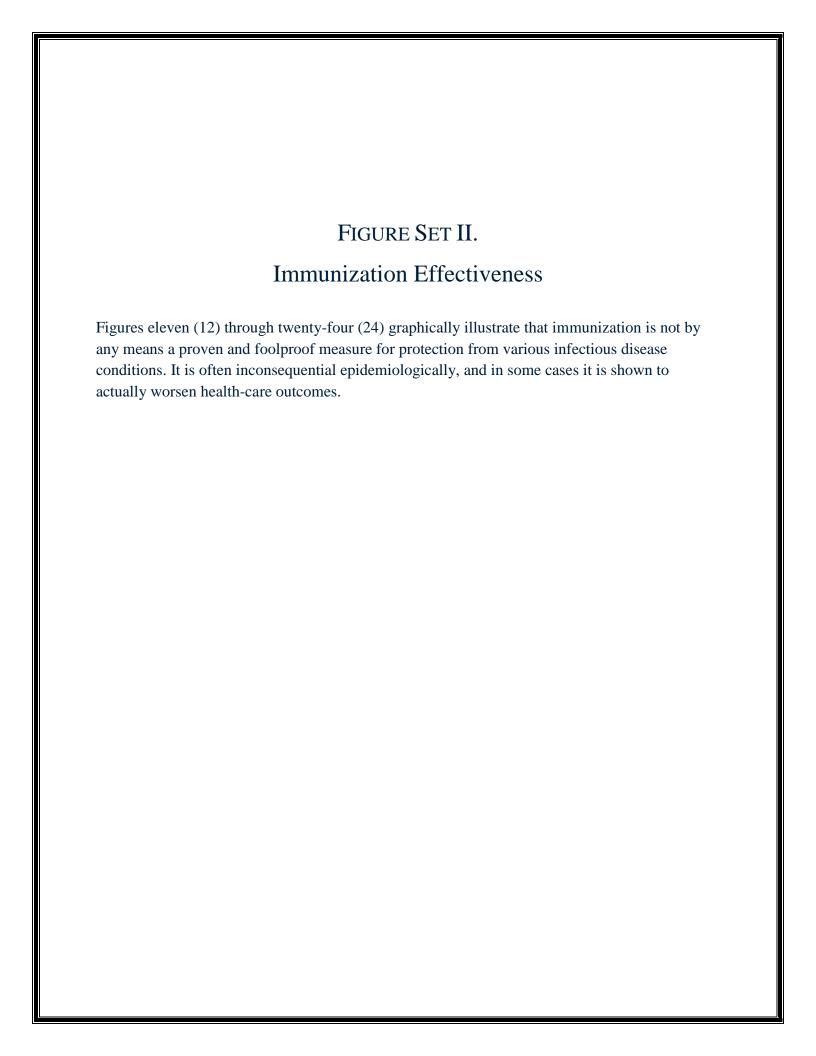
<u>Source</u>: McKeown, T., The Role of Medicine: Dream, Mirage or Nemesis?; Basil Blackwell; Oxford, UK; 1979; p. 105; & Waltzkin, H., in The Relevance of Social Science for Medicine; Springer; 1st edition, Dec. 31, 1980




<u>Sources</u>: Data for years 1919-1967 Mortality Statistics: Deaths Registered in England & Wales; UK Office for National Statistics, 1997.

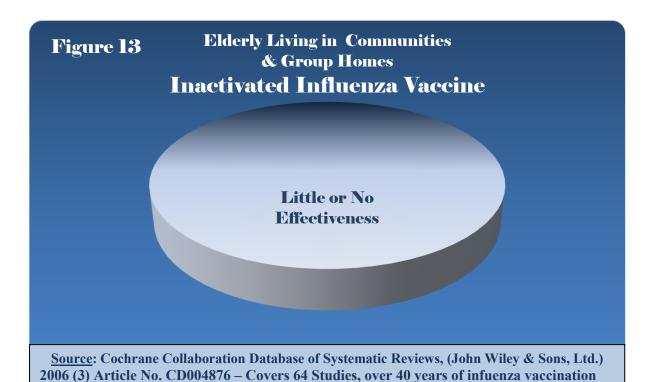


<u>Source</u>: Director General Annual Mortality Reports Covering 1872-1960, New Zealand Parliamentary Journals for the Years Specified.





<u>Source</u>: Cochrane Collaboration Database of Systematic Reviews, (John Wiley & Sons, Ltd.) 2006 (1) Article No. CD004879 – Covers 51 Studies on 260,000 children



and see: http://www.bmj.com/cgi/content/full/333/7574/912

## Figure 14 BCG for Tuberculosis

Note: Post-vaccination- 376 cases pulmonary TB & 31 cases glandular TB diagnosed. TB higher among two (2) dose Vaccinated versus Placebo Group.

> 0% Effective

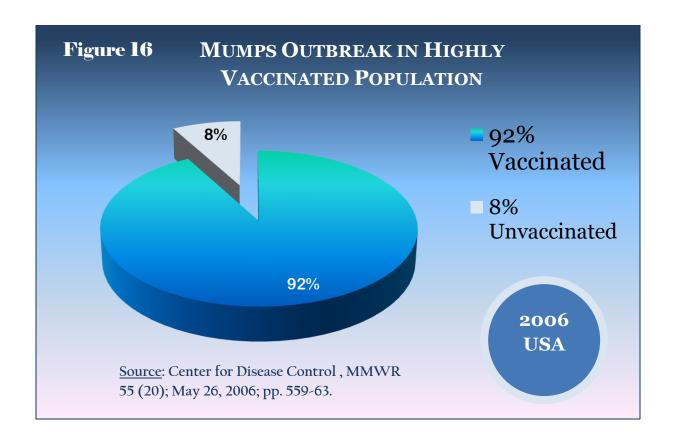
<u>Source</u>: Randomised controlled trial of single BCG, repeated BCG, or combined BCG and *killed Mycobacterium leprae* vaccine for prevention of leprosy and tuberculosis in Malawi; The Lancet, Volume 348, Issue 9019, Pages 17 - 24, 6 July 1996

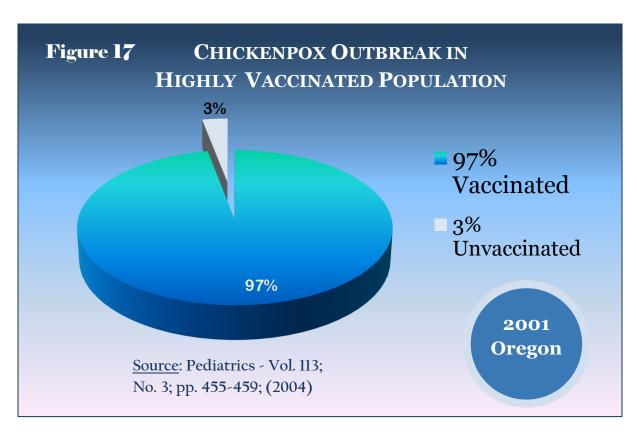
## Figure 15 BCG for Tuberculosis

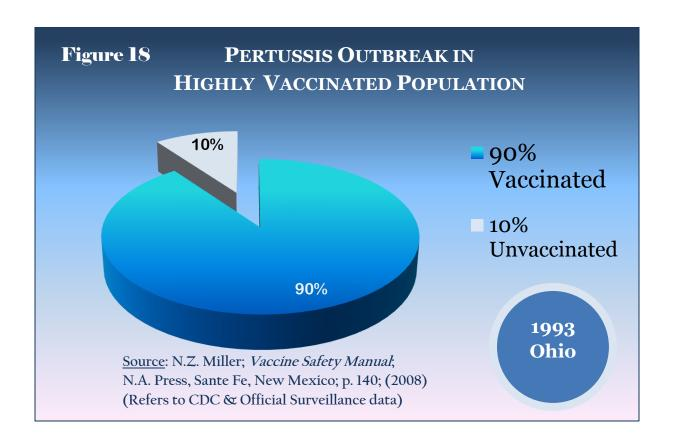
<u>Note</u>: In years 0-2.5 the vaccinated had double the incidence of Tuberculosis versus Placebo Group

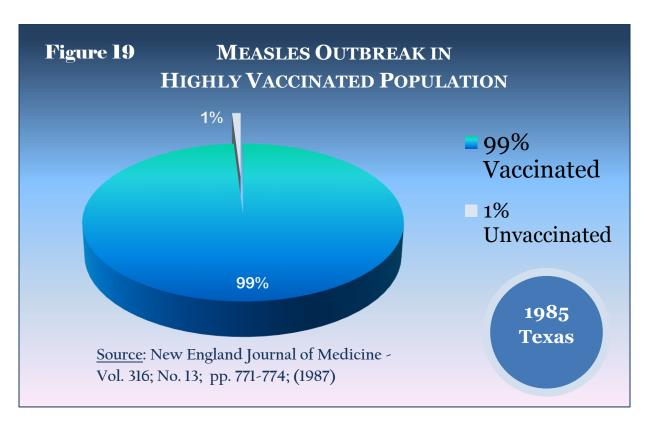
0% Effective

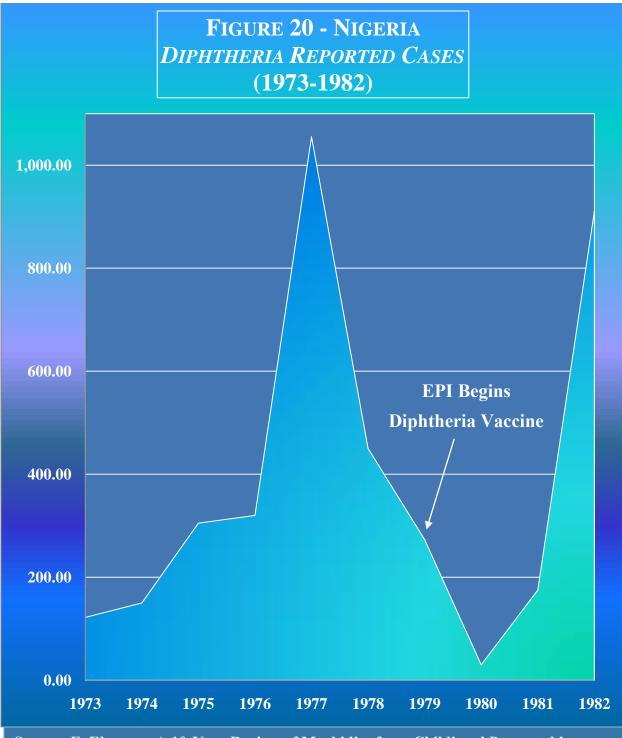
<u>Source</u>: Double blind randomized controlled trial of BCG's effectiveness on 250,000 subjects Tuberculosis Research Centre (ICMR), Chennai, India: Indian Journal of Medical Research, 110, August 1999, pp. 56-69.



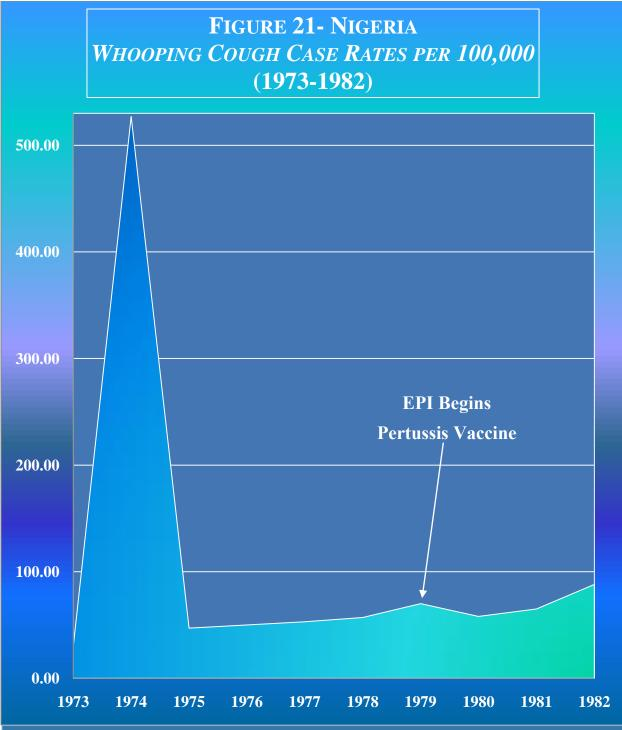




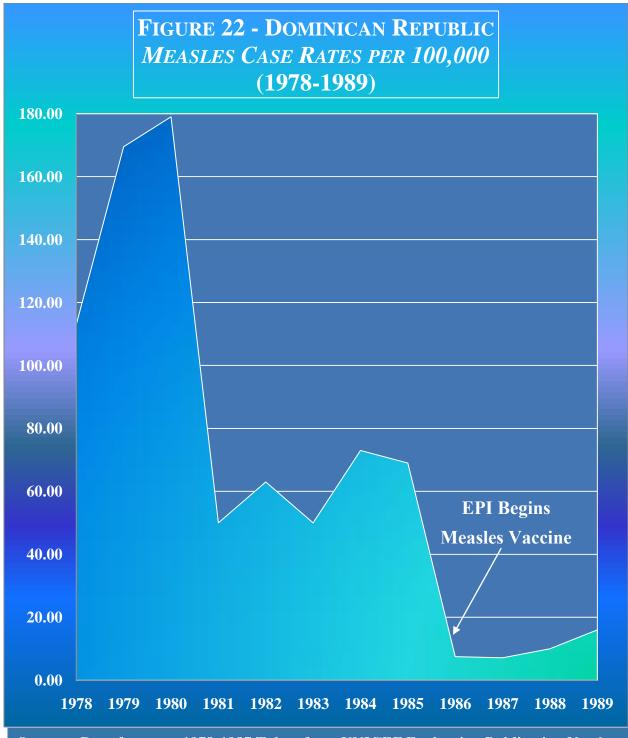




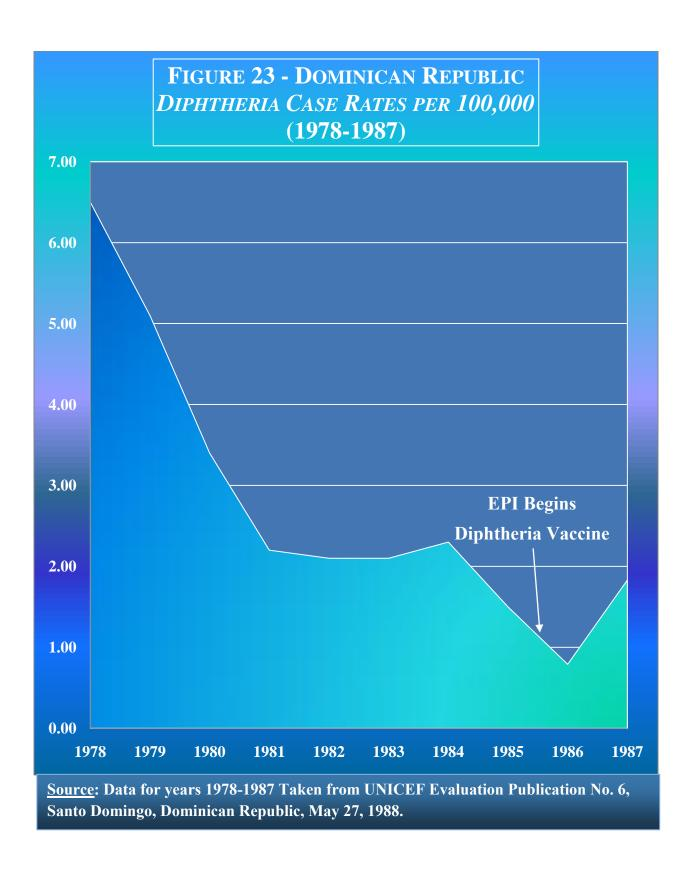
<u>Source</u>: E. Ekanem; A 10-Year Review of Morbidity from Childhood Preventable Diseases in Nigeria: How Successful is the Expanded Programme of Immunization (EPI)?; Journal of Tropical Pediatrics, Vol. 34; No. 6; UK; 1988; pp. 323-328.

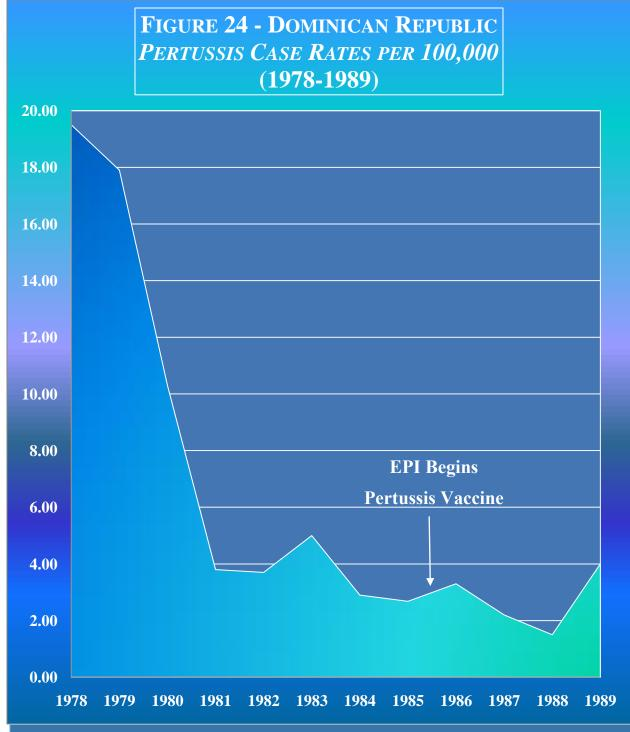


<u>Source</u>: E. Ekanem; A 10-Year Review of Morbidity from Childhood Preventable Diseases in Nigeria: How Successful is the Expanded Programme of Immunization (EPI)?; Journal of Tropical Pediatrics, Vol. 34; No. 6; UK; 1988; pp. 323-328.



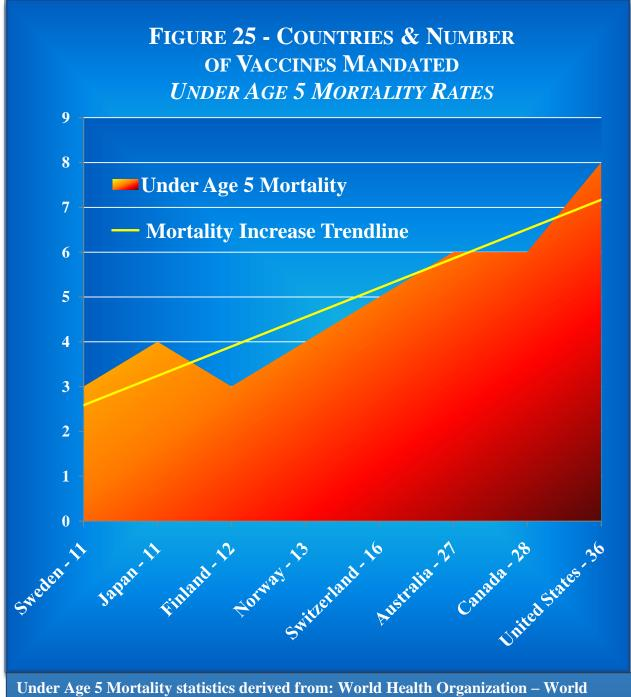
<u>Sources</u>: Data for years 1978-1987 Taken from UNICEF Evaluation Publication No. 6, Santo Domingo, Dominican Republic, May 27, 1988; and Data for years 1988-1989 from personal communication from PAHO, EPI Unit, Aug. 21, 1990.



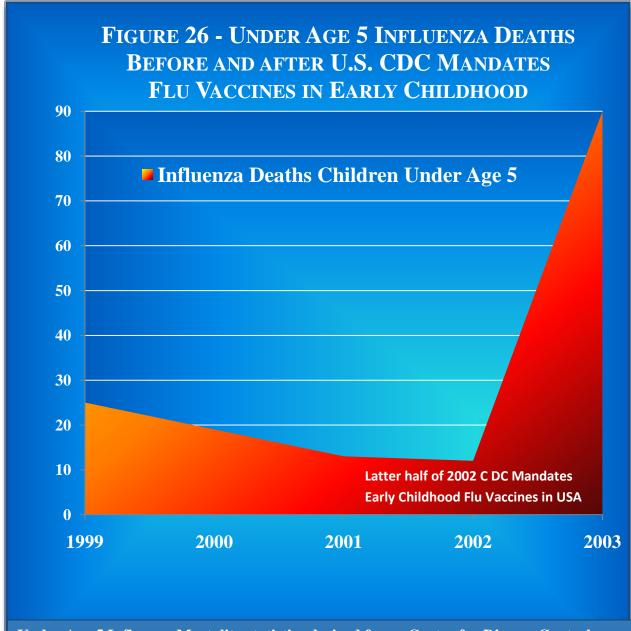


<u>Sources</u>: Data for years 1978-1987 Taken from UNICEF Evaluation Publication No. 6, Santo Domingo, Dominican Republic, May 27, 1988; and Data for years 1988-1989 from personal communication from PAHO, EPI Unit, Aug. 21, 1990.

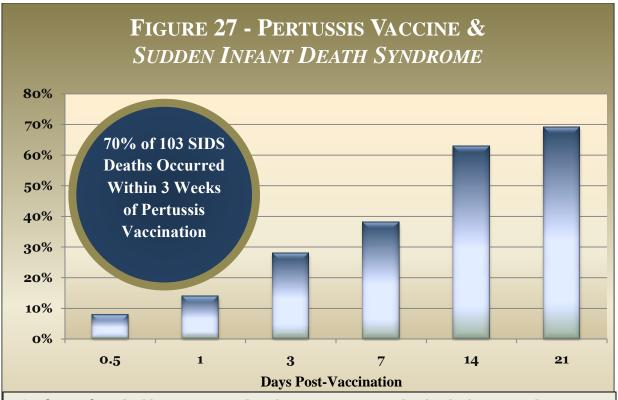
## FIGURE SET III. Immunization Dangers Figures twenty-five (25) through thirty three (33) graphically illustrate that increases in the number of governmental mandated vaccines correlates with significant increases in death rates for children under the age of five (5); and that the practice is linked to sudden infant death syndrome; various degenerative diseases, including diabetes; and appears to cause general immune system impairment in infants and children. Evidence also points to the practice of immunization as a principal factor in the recent massive increases in neurodegenerative conditions such as autism in children.



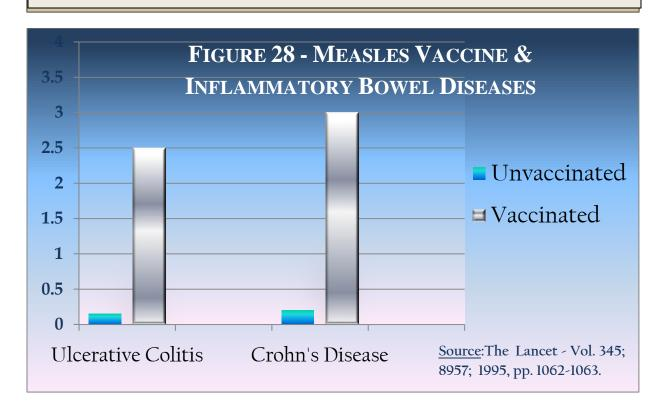
Under Age 5 Mortality statistics derived from: World Health Organization – World Health Statistics 2009 Report <a href="http://www.who.int/whosis/whostat/EN\_WHS09\_Table1.pdf">http://www.who.int/whosis/whostat/EN\_WHS09\_Table1.pdf</a> & Govt. Mandated Vaccines figures derived from: Generation Rescue Inc. 2009 <a href="http://www.generationrescue.org/documents/SPECIAL%20REPORT%20AUTISM%202.pdf">http://www.generationrescue.org/documents/SPECIAL%20REPORT%20AUTISM%202.pdf</a>

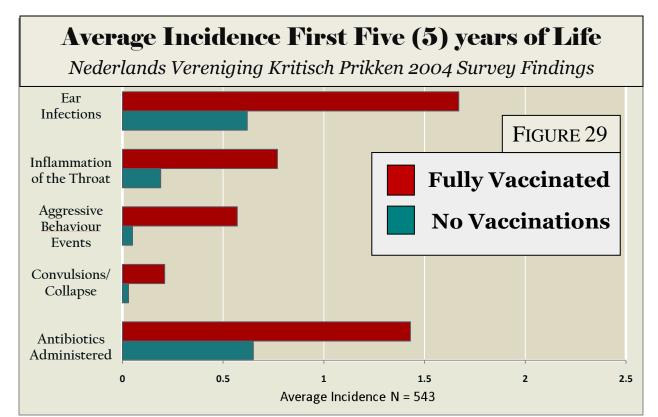


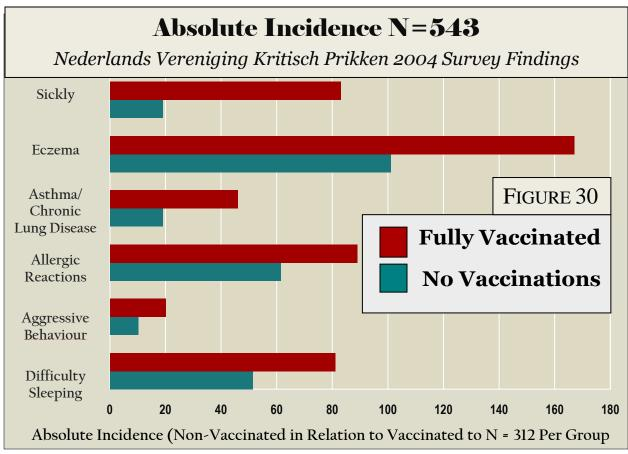
Under Age 5 Influenza Mortality statistics derived from: Center for Disease Control Vital Statistics Reports covering Years 1999-2003 reported in Miller, N.Z., Vaccine Safety Manual, New Atlantean Press, Sante Fe, New Mexico, 2008, p. 97.

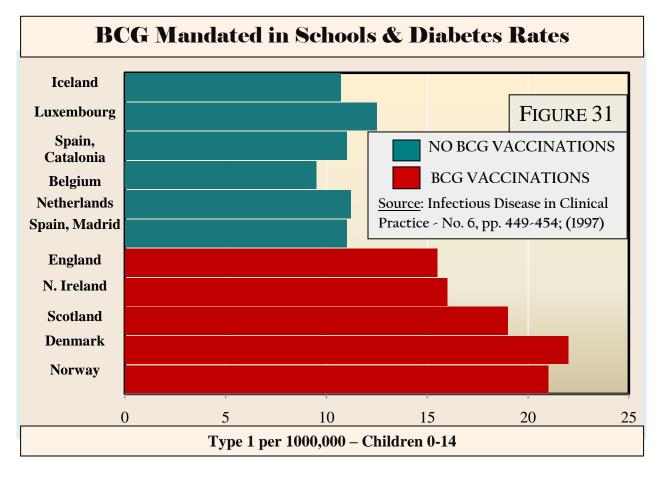


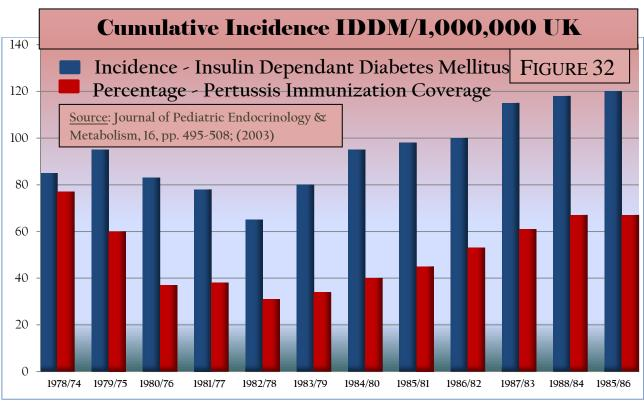
2/3 of 103 infants had been vaccinated with pertussis prior to death which 6.5% within 12 hours; 13% within 24 hours; 26% within 3 days; 37%, 61% & 70% within 1, 2, & 3 weeks respectively. Source: Torch W., Neurology - 32 (4 – Pt. 2) A, 1982, pp. 169-170.

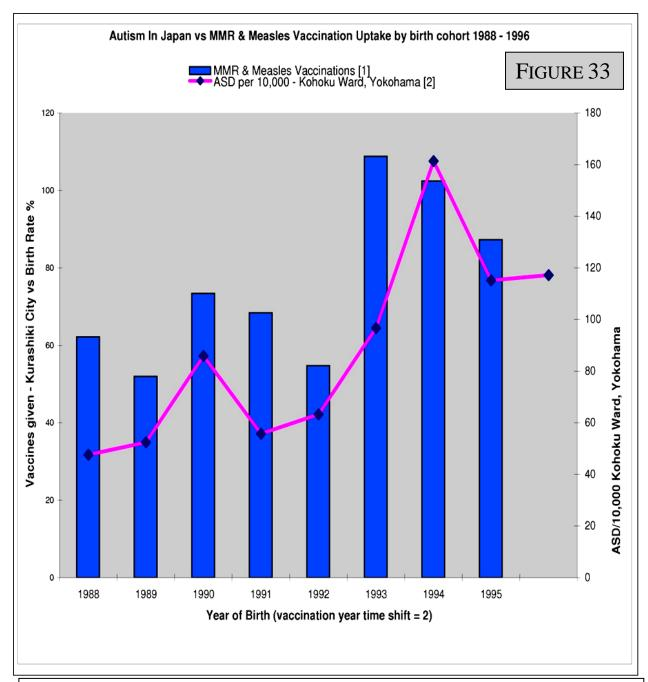












http://childhealthsafety.wordpress.com/2009/06/03/japvaxautism/ Figure based on: Kihei Terada et. al.; Alterations in epidemics and vaccination for measles during a 20 year period and a strategy for elimination in Kurashiki City, Japan; Kawasaki Medical School 2002 Mar; 76 (3):pp. 180-4. Correlated with: H. Honda et. al.; No effect of MMR withdrawal on the incidence of autism: a total population study; Journal of Child Psychology & Psychiatry; June 2005 (6); pp.572-579